580303-02-0000

The New York State School District Report Card for Amagansett Union Free School District

An Overview of Academic Performance



February 2001



The University of the State of New York The State Education Department

March 18, 2001

THE UNIVERSITY OF THE STATE OF NEW YORK **Regents of The University**

| CARL T. HAYDEN, <i>Chancellor</i> , A.B., J.D. | Elmira |
|--|---------------|
| DIANE O'NEILL MCGIVERN, <i>Vice Chancellor</i> , B.S.N., M.A., Ph.D. | Staten Island |
| ADELAIDE L. SANFORD, B.A., M.A., P.D. | Hollis |
| SAUL B. COHEN, B.A., M.A., Ph.D. | New Rochelle |
| JAMES C. DAWSON, A.A., B.A., M.S., Ph.D. | Peru |
| ROBERT M. BENNETT, B.A., M.S. | Tonawanda |
| ROBERT M. JOHNSON, B.S., J.D. | Lloyd Harbor |
| ANTHONY S. BOTTAR, B.A., J.D. | Syracuse |
| MERRYL H. TISCH, B.A., M.A. | New York |
| ENA L. FARLEY, B.A., M.A., Ph.D. | Brockport |
| GERALDINE D. CHAPEY, B.A., M.A., Ed.D. | Belle Harbor |
| GERALDINE D. CHAPEY, B.A., M.A., Ed.D | Belle Harbor |
| RICARDO E. OQUENDO, B.A., J.D. | Bronx |
| ARNOLD B. GARDNER, B.A., LL.B. | Buffalo |
| CHARLOTTE K. FRANK, B.B.A., M.S.Ed., Ph.D. | New York |
| HARRY PHILLIPS, 3 rd , B.A., M.S.F.S. | Hartsdale |

President of The University and Commissioner of Education

RICHARD P. MILLS

Chief Operating Officer

RICHARD H. CATE

Deputy Commissioner for Elementary, Middle, Secondary and Continuing Education JAMES A. KADAMUS

Coordinator, Facilities, Management and Information Services

CHARLES SZUBERLA

Coordinator, Information, Reporting and Technology Services

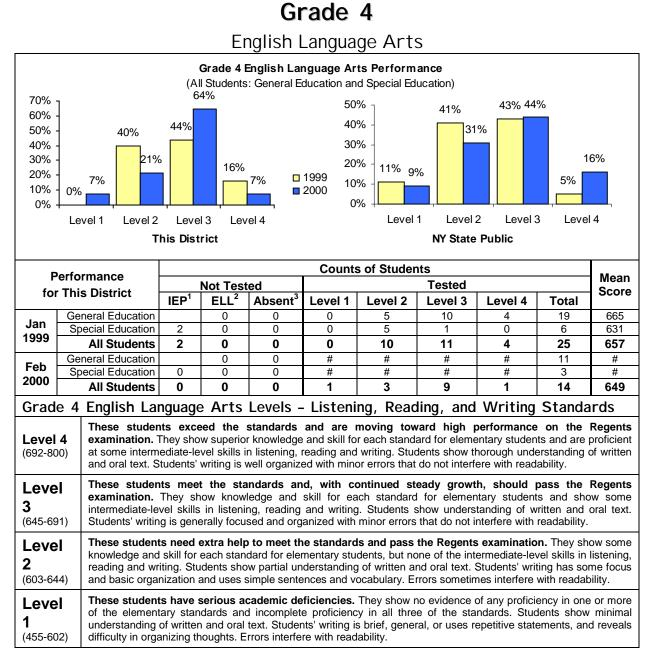
MARTHA P. MUSSER

The State Education Department does not discriminate on the basis of age, color, religion, creed, disability, marital status, veteran status, national origin, race, gender, genetic predisposition or carrier status, or sexual orientation in its educational programs, services and activities. Portions of this publication can be made available in a variety of formats, including braille, large print or audio tape, upon request. Inquiries concerning this policy of nondiscrimination should be directed to the Department's Office for Diversity, Ethics, and Access, Room 152, Education Building, Albany, NY 12234.

Please address all correspondence about this report that is not related to data corrections to:

School Report Card Coordinator Information, Reporting, and Technology Services Team Room 863 Education Building Annex New York State Education Department Albany, NY 12234

e-mail: **<u>RPTCARD@mail.nysed.gov</u>**



Performance of English Language Learners (ELL)

ELL are students for whom English is a second language. Schools teach these students English so they can participate effectively in the academic program. ELL students without sufficient proficiency in English are not required to take the grade 4 ELA test. Their progress in learning English is measured, using standardized tests, and reported.

| Grade 4 | English Proficiency Below Effective Participation Level | Making Appropriate Progress | |
|---------------|---|-----------------------------|--|
| February 2000 | 0 | 0 | |

1 These students were exempt from this test because of disability as stated in their Individualized Educational Program (IEP).

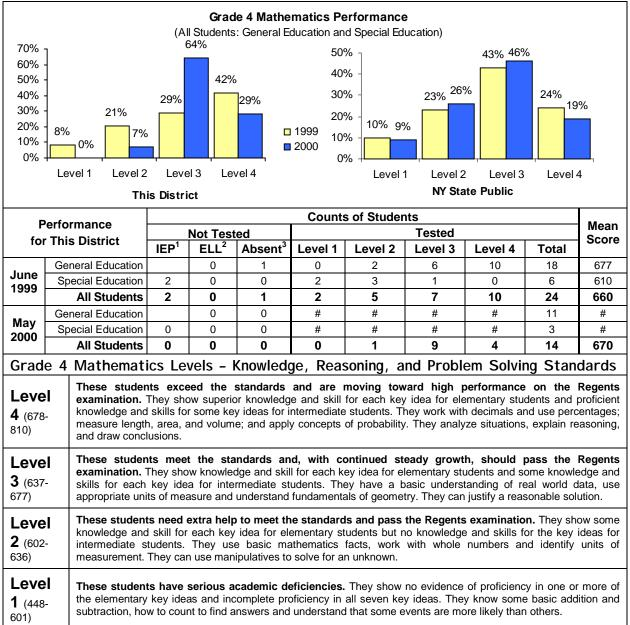
2 These students were not required to take the grade 4 ELA test because they were English Language Learners (ELL) who performed below the 30th percentile on another appropriate English reading assessment.

3 These students were enrolled at the time of testing, but were not present to complete some part of the ELA assessment.

To protect student confidentiality, the pound character (#) appears when fewer than five students in a group were tested. If fewer than five were tested in one subgroup, then counts appear only in the "All Students" category.

Grade 4

Mathematics



¹ These students were exempt from this test because of disability as stated in their Individualized Educational Program (IEP).

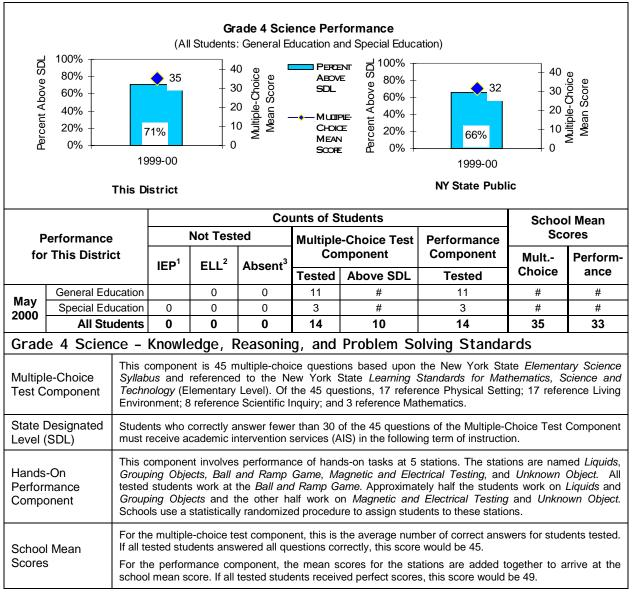
² These students were not required to take this test because they were English language learners (ELL) who perform below the 30th percentile on an appropriate English reading assessment and there was no test form available in their native language. Other ELL students must take this test, but may take an alternative language form if such is available.

³ These students were enrolled at the time of testing, but were not present to complete some part of this mathematics assessment.

[#] To protect student confidentiality, the pound character (#) appears when fewer than five students in a group were tested. If fewer than five were tested in one subgroup, then counts appear only in the "All Students" category.

Grade 4

Science



¹ These students were exempt from this test because of disability as stated in their Individualized Educational Program (IEP).

² These students were not required to take this test because they were English language learners (ELL) who perform below the 30th percentile on an appropriate English reading assessment and there was no test form available in their native language. Other ELL students must take this test, but may take an alternative language form if such is available.

³ These students were enrolled at the time of testing, but did not complete any part of this science assessment.

[#] To protect student confidentiality, the pound character (#) appears when fewer than five students in a group were tested. If fewer than five were tested in one subgroup, then counts appear only in the "All Students" category.

School District Profile

| Superintendent:Dr. George B. AmanPhone:(631)267-3572 | | | | |
|--|------------------------|----------------------|---------------------------------|-------------------------------|
| Organiza 1999-200 | rganization 999-2000 | | | me) |
| Grade Range | Student Enrollment | Count of Teachers | Count of Other Professionals | Count of Paraprofessionals |
| K-6 | 106 | 17 | 4 | 8 |

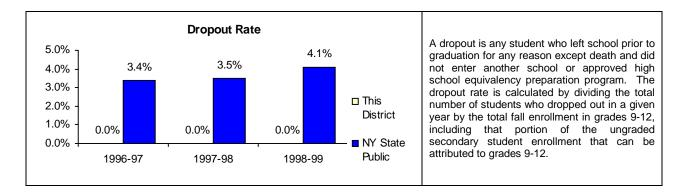
1998-99 School District-wide Total Expenditure per Pupil

\$27.034

| Student Enrollment | | | | |
|--------------------|--------------|---------------------------------------|--------------|--|
| Grade Level | October 1999 | Grade Level | October 1999 | |
| Pre-Kindergarten | 21 | Grade 7 | 0 | |
| Kindergarten | 10 | Grade 8 | 0 | |
| Grade 1 | 18 | Grade 9 | 0 | |
| Grade 2 | 11 | Grade 10 | 0 | |
| Grade 3 | 17 | Grade 11 | 0 | |
| Grade 4 | 14 | Grade 12 | 0 | |
| Grade 5 | 24 | Ungraded Elementary with Disabilities | 0 | |
| Grade 6 | 12 | Ungraded Secondary with Disabilities | 0 | |

| Student Demographics | 1997-98 | | 1998-99 | | 1999-2000 | |
|---------------------------|---------|---------|---------|---------|-----------|---------|
| 5 1 | Count | Percent | Count | Percent | Count | Percent |
| English Language Learners | 6 | 3.7% | 0 | 0.0% | 0 | 0.0% |
| Eligible For Free Lunch | 0 | 0.0% | 0 | 0.0% | 0 | 0.0% |

Need-to-Resource-Capacity Index Group This school district is in Need-to-Resource-Capacity Group 6. This district has low needs relative to local resource capacity.



¹ Some district-employed staff serve in more than one school. These shared people are not reported here.